


Hello and thank you for taking some time to watch this short video. This pre-arrival orientation for the J-1 student visa will help you prepare to arrive to Washington, DC and The George Washington University.




We are looking forward to welcoming you to GW! Located in the heart of the nation's capital, Washington, D.C., the GW urban campus offers you a world of opportunity.




Washington, D.C. is a unique destination offering a variety of museums, events, natural spaces, foods from around the world and diverse neighborhoods to explore.



For example, within walking distance of GW, you can stroll along the Lincoln Memorial reflecting pool while admiring the beauty of the Tidal Basin cherry trees and the Jefferson Monument as you prepare to visit the Smithsonian museums on the National Mall.



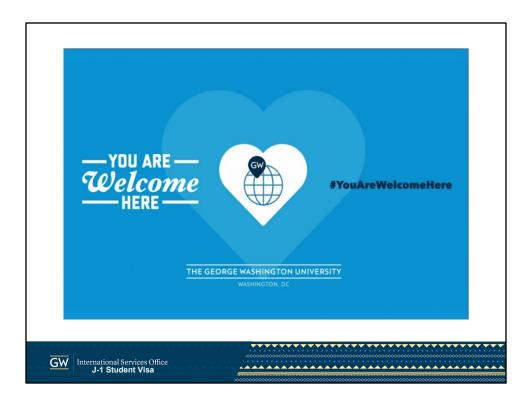
The best ways to explore the city includes walking or using our extensive transit system, WMATA. In fact, GW even has its own metro stop called GWU-Foggy Bottom, enabling our students and visitors access to the District of Columbia, Maryland, and Virginia, also known as the DMV.



GW is a welcoming campus, which is proud of our diversity. With iconic landmarks, world-renowned faculty, and state-of-the-art buildings, you're certain to have an unparalleled academic experience.



Currently, we have over 130 countries and cultures represented on our campus.



And we're excited for you to join our diverse community, adding your unique background and experiences. You are welcome here.

International Services Office - ISO

Marvin Center 5th floor

- 800 21st Street, NW Suite 505
- Washington DC 20052

Hours of Operation:

- 9am 5pm Monday through Friday
- 10am 4pm during winter break and summer break
- · Closed on Weekends/University Holidays

Contact Information

· Phone: 202-994-4477

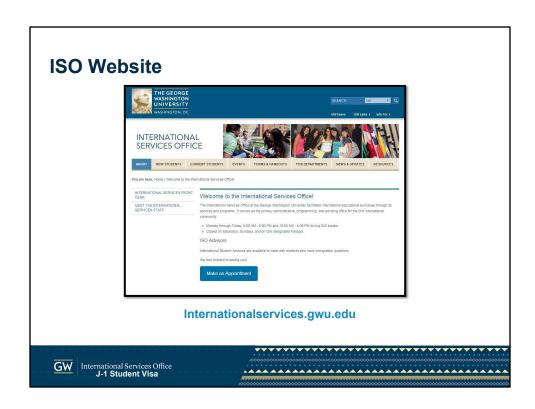
· Website: internationalservices.gwu.edu



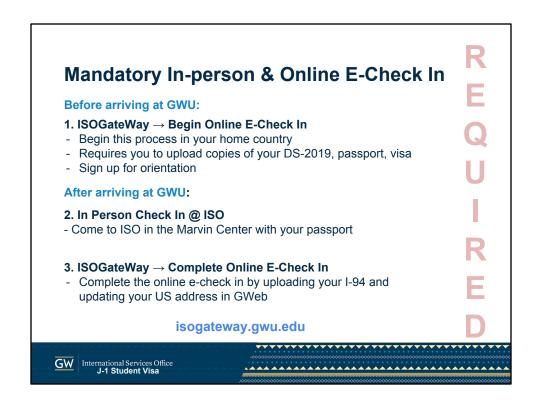





While you are an international student at GW, you will work closely with the International Services Office, also known as the ISO. The ISO has dedicated advisors to assist you through all of your immigration questions and help you maintain your J-1 status throughout your program. We are located in the Marvin Center on the Foggy Bottom campus, two blocks from the GWU-Foggy Bottom Metro station. We are open regular business hours and our contact information is listed here.




Before you arrive, please visit our website to find useful information to help you to prepare. Once you arrive on campus, this will be your primary source of information which you can access at any time. For example, you can find visa benefit information, request forms, and also schedule an appointment with your ISO advisor. Take some time before you arrive to become familiar with the website.




Because you are a J-1 student, you are required to check-in with the ISO and provide your immigration documents for visa compliance. Once you receive your GW DS-2019, you may begin your online check-in process. The check-in is completed through the international student portal, the ISO Gateway. You will use this portal throughout your academic program at GW, so take some time before you arrive to become familiar with this as well.



Not only will you complete parts of your check-in through the ISO Gateway, but you can also register for your ISO orientation and later submit benefit requests as well as requests to update your immigration record.



To log in, go to <u>isogateway.gwu.edu</u> and click on the blue log in button!



You will be brought to your specific profile page where you can see all requests and info about your immigration status as well as submit new requests. Remember, right now your priority is begin your online check in and register for orientation through this portal.

Maintaining your J-1 Visa Status

- Keep your documents safe and valid for the duration of your program
- Update the ISO when changes to your program or major life changes occur so we can update your SEVIS record, and maintain full-time enrollment
- If you are uncertain if something is allowed, ASK! Your ISO advisor is here to help you navigate your immigration status and help!





Let's talk about maintaining your J-1 visa status. The ISO has three simple rules to help you remain compliant during your time at GW.

Maintaining your J-1 Visa Status

- Keep your documents safe and valid for the duration of your program
- Update the ISO when changes to your program or major life changes occur so we can update your SEVIS record, and maintain full-time enrollment
- If you are uncertain if something is allowed, ASK! Your ISO advisor is here to help you navigate your immigration status!





First and foremost, keep your documents safe and valid for the duration of your program.



These are the immigration documents you must maintain throughout your program. We will discuss these further in depth during your ISO orientation, but for now let us introduce them to you. To enter the United States, you will need your passport with your U.S. embassy issued J-1 visa and your GW DS-2019 Certificate of Eligibility. Upon arrival, U.S. Customs and Border Patrol will stamp your passport as seen here, and your I-94 entry record will be created. Please review all of these documents for accuracy.

Mandatory Accident & Sickness Insurance

- As a J-1 exchange visitor, you are required to maintain accident and sickness insurance meeting the J-1 regulatory minimums for yourself and any dependents:
 - Questions on the minimums? Contact your ISO advisor.
- It is your responsibility to maintain this insurance coverage for the duration of your program.
- The ISO must have a copy of your valid insurance on file at all times.
- Failure to maintain sufficient insurance coverage can result in termination of your J-1 program.





As a J-1 exchange visitor, you are also required to have accident & sickness insurance covering you throughout the duration of your program. This insurance must meet the J-1 regulations. We encourage you to purchase additional insurance to cover you during your grace periods if you will enter the United States up to 30 days before your program start date or stay up to 30 days after the end date of your program as a tourist.

Maintaining your J-1 Visa Status

- · Keep your documents safe and valid for the duration of your program
- Update the ISO when changes to your program or major life changes occur so we can update your SEVIS record, and maintain full-time enrollment
- If you are uncertain if something is allowed, ASK! Your ISO advisor is here to help you navigate your immigration status!





It's important to communicate with the ISO any time something in your life changes which may affect your J-1 visa. It is equally important that you maintain full-time academic status throughout the duration of your program at GW.

SEVIS



- Governmental database housing information about your specific visa status
- · Must be updated within 10 business days with any changes in:
 - · Name/Biographic information
 - · Address, phone number and email address
 - · Current enrollment
 - · Employment and/or funding
 - Dependents (Spouse or children under age 21)
- Please check your e-mail regularly for updates regarding your immigration status and all ISO communications
- Information must be accurate for benefit requests (academic training, travel signatures, etc.)



All major changes affecting your J-1 status must be reported in the Student and Exchange Visitor Information System, also known as SEVIS. Please review the examples given here to understand the types of changes that must be reported. It is the responsibility of the student, you, to report changes to the ISO in a timely manner.

Full Time Enrollment - The Basics

- · Undergraduate students: 12 credits per semester
- · Graduate students: 9 credits per semester
- Online courses: Cannot count towards full-time status
 - Speak with your ISO advisor before enrolling in online coursework
- Summer enrollment: Only required if it is your final term or a required term for your program
 - · Full-time summer:
 - · 12 credits Undergraduate
 - · 6 credits Graduate





Throughout your academic program, you are required to be enrolled full-time as a student. Full-time means 12 credits for undergraduate students, or 9 credits for graduate-level students. J-1 students cannot count ANY online credits towards their full-time enrollment requirement; all courses must be in-person and on-campus. Work with your assigned academic advisor to develop a study plan and ensure you will be full-time each semester.

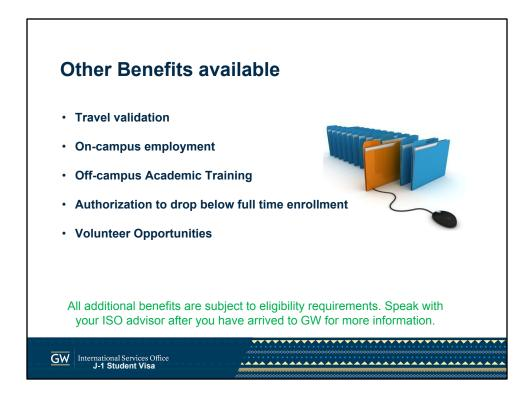
Maintaining your J-1 Visa Status

- · Keep your documents safe and valid for the duration of your program
- Update the ISO when changes to your program or major life changes occur so we can update your SEVIS record, and maintain full-time enrollment
- If you are uncertain if something is allowed, ASK!
 Your ISO advisor is here to help you navigate your immigration status!





Lastly, if you are uncertain if something is allowed, ask! The ISO is here to help you navigate your immigration status so you can benefit fully from your time in the United States.



As a J-1 student, there are several other benefits available for your visa status. We will go into further detail about the benefits listed here during your ISO orientation. If you are interested in more information now, please visit our website, internationalservices.gwu.edu.

What can the ISO do for you?

- · Maintainence of your J-1 SEVIS record
- · J-1 immigration advising and benefit processing
- · Campus referrals and resources
- GW community information
- Immigration workshops
- · Events and cultural programming throughout the semester




In addition to immigration advising, the ISO offers many other services to include campus referrals, resources, events and cultural programming throughout the year. Please check our website and your official GW email for more information.



- Your J-1 visa is your responsibility. If you are uncertain about anything regarding your visa status, speak with your ISO advisor first.
- Check your GW email frequently for immigration updates and communications from the ISO. This is your official U.S. email address.
- · Complete your mandatory online check-in as soon as possible.
- Register for the appropriate ISO Orientation session you will attend.
 Attendance at orientation is mandatory and required by your J-1 visa regulations.



The ISO is here to support you with all your immigration needs throughout your program. However, you must REMEMBER your J-1 visa is your responsibility. If you are uncertain about anything regarding your visa status, speak with your ISO advisor first. Check your GW email frequently for immigration updates and communications from the ISO. This is your official U.S. email address. Complete your mandatory online check-in as soon as possible through the ISO Gateway (isogateway.gwu.edu). And register for the appropriate ISO Orientation session you will attend. Attendance at orientation is mandatory and required by your J-1 visa regulations.



Thank you so much for your attention and your time! For all the latest news and events from the ISO, follow us on Twitter and Facebook. We can't wait to welcome you to campus and see you at the ISO International Student Orientation.